



# BLUELIFT

### The BLUELIFT Series

Italian manufacturer Bluelift features the first ever compact lift which is truly a hybrid powered boom, combining a lithium battery with a combustion engine.

With these unique power choices, the lift works safely indoors with the lithium battery and outdoors with the onboard gas or diesel powered generator.

The innovative electro-hydraulic system gives operators two independent functions simultaneously, all with an advanced, smart controller system.

- Passes through a single door opening (31 inches)
- Automatic outrigger setting
- Full work height with 440 lbs in the basket
- Remote and wireless control
- 110V to the basket
- Set up on uneven surfaces
- Detatchable basket
- FMS (Function Memory System)
- Automatic turret center stop

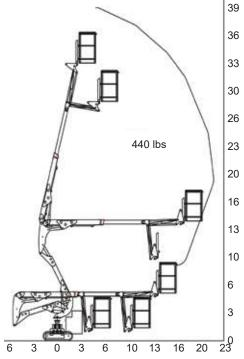
We reserve the right to alterations

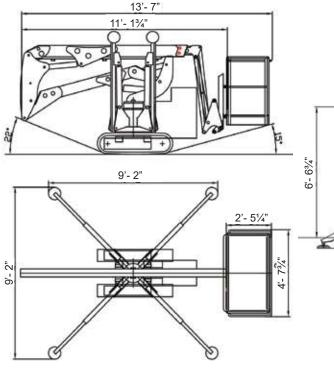
#### Model **B39** Working height 39' Basket height 33' Max outreach 21' Basket load 440 lbs 4'- 7¾" x 2'- 5¼" Basket dims Basket rotation +/-90° Turret rotation 360° Height 6'- 6<sup>3</sup>/<sub>4</sub>" 11'- 1<sup>3</sup>/<sub>4</sub>" Length (w/o basket) 13'- 7" Length (w/ basket) Width (w/o basket) 2'- 6¾" 9'- 2" Footprint Weight (approx) 4,225 lbs Max pressure, tracks 7.5 psi Max pressure, footplate 65.3 psi 44" x 6½" Track size (per track) Foot pad size (per pad) 481/2 sq-in 110V drive motor Standard Honda, iGX440 Standard Hatz diesel engine Option Lithium Battery Option

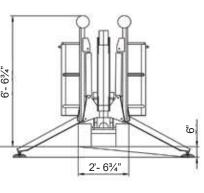
### 800.298.7990

### www.ServiceOneAccess.com

## SERVICE ONE ACCESS, INC.







**B**39

### Standard Equipment

Automatic stability & outreach control 180° (+/-90°) basket rotation Computer controlled (can-bus) Non marking tracks Proportional controls Self propelled 110V drive motor Honda iGX440 15HP engine 360° non cont. turret rotation Manual pump for emergency lowering Width of only 2ft7in 2 person basket Air/water to the basket 110V to the basket Remote Control Space for tools etc in basket Full working height with 440lbs in basket

### **Optional Equipment**

Hatz diesel engine One man basket Radio control Self-stabilizing system Anti-entrapment system GO home function Kit for orange LED on outriggers Lithium battery

### Additional Specifications

Boom angle	0°/ +75°
Oil tank capacity	8 gal
Max windspeed	28 mph
Operating speed	0.9 mph
Travel speed	0.9 mph
Drive gradability	15º/28%
Set-up gradability	5%9%



**BLUELIF** 

### SERVICE ONE ACCESS, INC. 2850 W. Fulton Street Chicago, IL 60612 TF: 800-298-7990 Tel: 773-533-5100 Fax: 773-533-3088 www.ServiceOneAccess.com

We reserve the right to alterations. Contact Service One Access for a complete breakdown of specifications.